

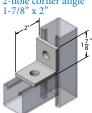
800 243 4844

orders@empireindustries.com

9022CA - 9043CA

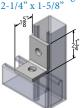
corner angles

9022CA 2-hole corner angle 1-7/8" x 2"



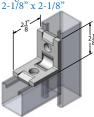
Materials/Finishes:	Zinc Plated (9022CAZ)
	T-304 Stainless (9022CASS)
	T-316 Stainless (9022CASX)
Thickness:	1/4"
Hole Dim:	9/16"
Wgt. each (lbs)	.37

9023CA 2-hole corner angle 2-1/4" x 1-5/8"



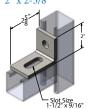
Materials/Finishes:	Zinc Plated (9023CAZ)
Thickness:	1/4"
Hole Dim:	9/16"
Wgt. each (lbs)	.37

9024CA 2-hole corner angle w/ guides 2-1/8" x 2-1/8"



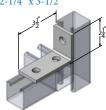
Materials/Finishes:	Zinc Plated (9024CAZ)
Thickness:	1/4"
Hole Dim:	9/16"
Wgt. each (lbs)	.41

9025CA 1-hole adjustable corner angle w/ slot 2" x 2-5/8"



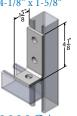
Materials/Finishes:	Zinc Plated (9025CAZ)
Thickness:	1/4"
Hole Dim:	9/16"
Wgt. each (lbs)	.38

9026CA 3-hole corner angle 2-1/4" x 3-1/2"



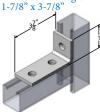
Materials/Finishes:	Zinc Plated (9026CAZ)
	T-304 Stainless (9026CASS)
	T-316 Stainless (9026CASX)
Thickness:	1/4"
Hole Dim:	9/16"
Wgt. each (lbs)	.56

9027CA 3-hole corner angle 4-1/8" x 1-5/8"



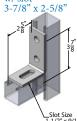
Materials/Finishes:	Zinc Plated (9027CAZ)
	T-304 Stainless (9027CASS)
	T-316 Stainless (9027CASX)
Thickness:	1/4"
Hole Dim:	9/16"
Wgt. each (lbs)	.56

9028CA 3-hole corner angle 1-7/8" x 3-7/8"



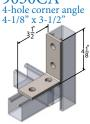
Materials/Finishes:	Zinc Plated (9028CAZ)
Thickness:	1/4"
Hole Dim:	9/16"
Wgt. each (lbs)	.58

9029CA 2-hole adjustable corner angle w/slot 3-7/8" x 2-5/8"



Materials/Finishes:	Zinc Plated (9029CAZ)
Thickness:	1/4"
Hole Dim:	9/16"
Wgt. each (lbs)	.61

9030CA

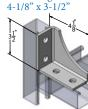


Materials/Finishes:	Zinc Plated (9030CAZ)
	T-304 Stainless (9030CASS)
	T-316 Stainless (9030CASX)
Thickness:	1/4"
Hole Dim:	9/16"
Wgt. each (lbs)	.78

9031CA 4-hole corner angle 3-3/4" x 3-7/8"

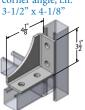
Materials/Finishes:	Zinc Plated (9031CAZ)
	T-304 Stainless (9031CASS)
	T-316 Stainless (9031CASX)
Thickness:	1/4"
Hole Dim:	9/16"
Wgt. each (lbs)	.76

9032CA 4-hole webbed corner angle, r.h.



Materials/Finishes:	Zinc Plated (9032CAZ)
Thickness:	1/4"
Hole Dim:	9/16"
Wgt. each (lbs)	1.12

9033CA 4-hole webbed corner angle, l.h.



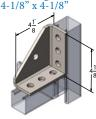
Materials/Finishes:	Zinc Plated (9033CAZ)
Thickness:	1/4"
Hole Dim:	9/16"
Wgt. each (lbs)	1.12



9022CA - 9043CA

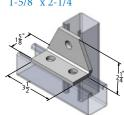
corner angles

9034CA 7-hole universal corner angle 4-1/8" x 4-1/8"



Materials/Finish	nes: Zinc Plated (9034CAZ)
Thickness:	1/4"
Hole Dim:	9/16"
Wgt. each (lbs)	1.32

9035CA 3-hole shelf gusset angle 1-5/8" x 2-1/4"



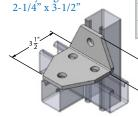
Materials/Finishes:	Zinc Plated (9035CAZ)
Thickness:	1/4"
Hole Dim:	9/16"
Wgt. each (lbs)	.67

9036CA 4-hole shelf gusset angle 1-5/8" x 4-1/8"



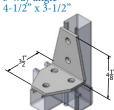
Materials/Finishes:	Zinc Plated (9036CAZ)
Thickness:	1/4"
Hole Dim:	9/16"
Wgt. each (lbs)	1.02

9037CA 4-hole shelf gusset 3-way angle 2-1/4" x 3-1/2"



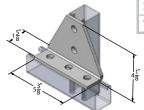
Materials/Finishes:	Zinc Plated (9037CAZ)
Thickness:	1/4"
Hole Dim:	9/16"
Wgt. each (lbs)	1.01

9038CA 5-hole shelf gusset 3-way angle 4-1/2" x 3-1/2"



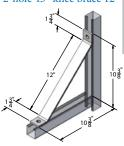
Materials/Finishes:	Zinc Plated (9038CAZ)
Thickness:	1/4"
Hole Dim:	9/16"
Wgt. each (lbs)	1.35

9039CA 5-hole shelf gusset angle 1-5/8" x 4-1/8"



Materials/Finishes:	Zinc Plated (9039CAZ)
Thickness:	1/4"
Hole Dim:	9/16"
Wgt. each (lbs)	1.41

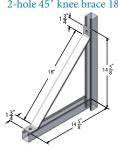
9040CA 2-hole 45° knee brace 12"



Materials/Finishes:	Zinc Plated (9040CAZ)
Thickness:	1/4"
Hole Dim:	9/16"
Wgt. each (lbs)	1.65

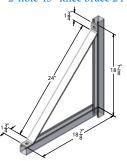
9042CA

2-hole 45° knee brace 18"



Materials/Finishes:	Zinc Plated (9041CAZ)
Thickness:	1/4"
Hole Dim:	9/16"
Wgt. each (lbs)	2.34

9043CA 2-hole 45° knee brace 24"



Materials/Finishes:	Zinc Plated (9043CAZ)
	T-304 Stainless (9043CASS)
	T-316 Stainless (9043CASX)
Thickness:	1/4"
Hole Dim:	9/16"
Wgt. each (lbs)	3.03

PROJECT INFORMATION	APPROVAL STAMP
Project:	Notes:
Address:	
Contractor:	
Engineer:	
Date:	
Approved Approved as Noted Not Approved	